

### Daily Derivatives & Market Report

### **CONTENTS**

Page No.	Particulars
2	Market Summary
3	Nifty Futures – Derivatives Snap
4	Bank Nifty Futures – Derivatives Snap
5	Activity in Nifty Options
6	What do Nifty Technical suggest
7	Disclaimer

# Index Trend Analysis

Pivot(Daily)	Close	S2	S1	Pivot	R1	R2	Daily	Weekly	Monthly
Nifty	13558	13418	13488	13543	13613	13668	Buy	Buy	Buy
Sensex	46253	45771	46012	46193	46434	46615	Buy	Buy	Buy
Nifty Futures	13568	13434	13501	13557	13624	13680	Buy	Buy	Buy
Bank Nifty	30746	30517	30632	30739	30853	30960	Buy	Buy	Neutral
CNX IT	22747	22370	22559	22675	22864	22981	Buy	Buy	Buy
CNX Midcap	20571	20424	20497	20551	20625	20678	Buy	Buy	Neutral
CNX Small Cap	6880	6818	6849	6878	6908	6937	Buy	Buy	Neutral



## Market Summary

Domestic Indices	Close	Points	% Chg
SENSEX	46253.46	154.45	0.34
NIFTY	13558.15	44.30	0.33
MIDCAP	17658.89	137.57	0.79
SMLCAP	17683.22	130.64	0.74
BSEFMC	12712.63	27.16	0.21
AUTO	20578.37	-197.71	-0.95
POWER	2076.67	11.20	0.54
REALTY	2287.94	-21.88	-0.95
BSE IT	22709.63	42.97	0.19
BANKEX	35240.60	215.01	0.61
OILGAS	14717.70	283.06	1.96
METAL	11288.49	128.89	1.15

		Pre.	%
Currency Futures	Close	Pts	Chg
29-Dec-20 USD-INR	73.64	-0.20	-0.28
29-Dec-20 EUR-INR	89.39	0.02	0.02
29-Dec-20 GBP-INR	98.74	1.43	1.47
29-Dec-20 JPY- INR	70.96	0.02	0.02

Advance/ Decline	Adv	Dec	Un Ch.
NSE	1244	697	75
BSE	1921	1117	178

FII/DII Capital Mkt*	Buy	Sell	Net
DII	3814	5535	(1721)
FII	7589	5325	2264

<sup>\*</sup>NOTE: - FII AND DII data figure is provisional

## Market Commentary

The start of the day was on a positive note, as Union Minister for Minister of Micro, Small and Medium Enterprises (MSME) Nitin Gadkari said that India was a destination with huge potential for attractive investments and urged people to invest in MSMEs in the country. He also said that with the world moving production away from dealings in China, India was the next best alternative. Markets remained higher for the most part of the session, as the finance ministry has notified the Viability Gap Funding (VGF) scheme under which infrastructure projects would be selected for financial support to give a push to the sector.

In late noon deals, markets cut all of their gains and turned negative, amid a private report that India's retail inflation probably fell in November from October but remained above the Reserve Bank of India's target, amid high food and petrol prices. Traders also took note of a private report that the handsome 25 per cent rise in corporate profits in the September quarter amid a sharp contraction in GDP was on the back of wage squeezes, leading to rise in inequalities in India. But, at the end, markets again came back in green to close higher, as Finance Minister Nirmala Sitharaman reviewed the situation about outstanding payments to micro, small and medium enterprises, especially by CPSEs and central government agencies.

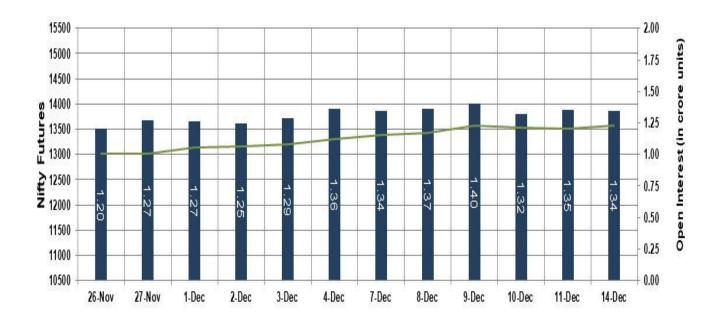
On the global front, European markets were trading lower, as fears about a potential no deal Brexit continued to hang over investors' heads. Asian markets ended mostly higher on Friday, after Malaysia's industrial production dropped in October due to the weakness in the mining sector. The data from the Department of Statistics showed that industrial production fell 0.5 percent year-on-year in October, after a 1.0 percent increase in September. The drop in production was mainly due to decline in production of mining industry. Manufacturing output rose 2.4 percent yearly in October, but slower than the 4.3 percent increase in the previous month.

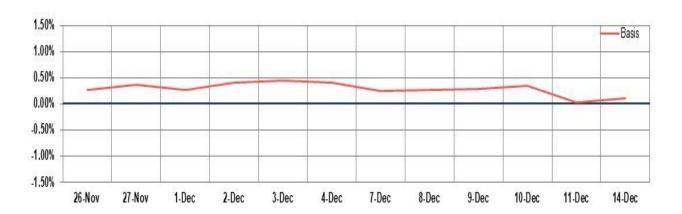
BSE CASH	4182	4306	(3)
NSE CASH	56664	64461	(12)
NSE FO	1650944	1801928	(8)

FII Derivatives	Buy	Sell	Net
Ind. Futures	2421.68	3233.51	(812)
Ind. Options	186886	186786	101
Stk. Futures	10953	11203	(250)
Stk. Options	4682.53	4727.51	(45)



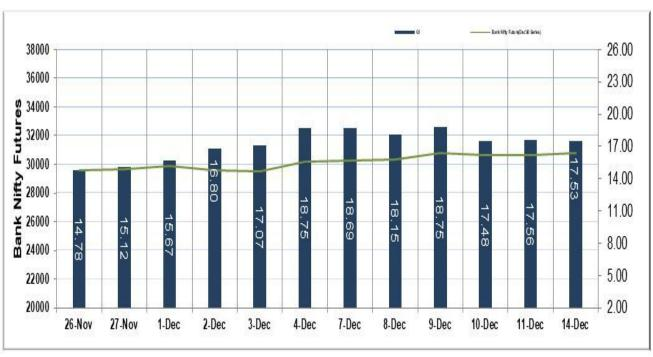
## Nifty Futures

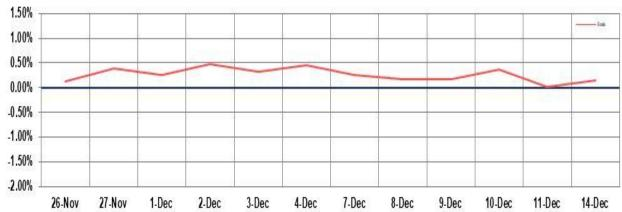






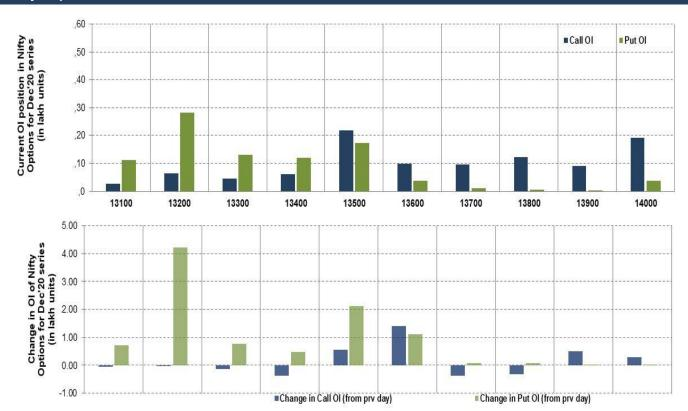
## Bank Nifty Futures







## Nifty Options



Note – Change in OI of Nifty Options refers to change from previous trading day Source-NSE, SIHL Derivatives Research (Institutional Equities)

- → Among Nifty calls 13,500 SP from the Dec month expiry was the most active call with an addition of 0.06 million in open interests.
- → Among Nifty puts 13,200 SP from the Dec month expiry was the most active put with an addition of 0.42 million in open interests.
- → The maximum OI outstanding for Calls was at 13,500 SP (2.19mn) and that for Puts was at 13,200 SP (2.82mn)



## Nifty Technical & Indices Levels



Nifty Cash prices have settled at 13558.15 up by 0.33 percent from the previous close. On the upper side it has resistance of 13630 and 13760 levels, while lower side it has support of 13470 and 13330 levels. Intraday traders should be cautious and take position accordingly.



#### Disclaimer:

The InformSation provided by SMS or in newsletter or in any document has been prepared by Shah Investor's Home Ltd (SIHL). The Information provided by SMS or in newsletter does not constitute an offer or solicitation for the purchase or sale of any financial instrument or as an official confirmation of any transaction. The information contained herein is from publicly available data or other sources believed to be reliable, but we do not represent that it is accurate or complete and it should not be relied on as such. SIHL or any of its affiliates/ group companies shall not be in any way responsible for any loss or damage that may arise to any person from any inadvertent error in the information contained in this report or SMS. This Information provided by SMS, reports or in newsletter is provided for assistance only and is not intended to be and must not alone be taken as the basis for an investment decision. The user assumes the entire risk of any use made of this information. Each recipient of this Information provided by SMS, report or in newsletter should make such investigation as it deems necessary to arrive at an independent evaluation of an investment in the securities of companies referred to in this information provided by SMS, report or in newsletter (including the merits and risks involved), and should consult his own advisors to determine the merits and risks of such investment. The investment discussed or views expressed may not be suitable for all investors. This information is strictly confidential and is being furnished to you solely for your information.

The information should not be reproduced or redistributed or passed on directly or indirectly in any form to any other person or published, copied, in whole or in part, for any purpose. The information provided by report or SMS is not directed or intended for distribution to, or use by, any person or entity who is a citizen or resident of or located in any locality, state, country or other jurisdiction, where such distribution, publication, availability or use would be contrary to law, regulation or which would subject SIHL and affiliates/ group companies to any registration or licensing requirements within such jurisdiction. The distribution of this Information provided by SMS or in newsletter in certain jurisdictions may be restricted by law, and persons in whose possession this Information provided by SMS or in newsletter comes, should inform themselves about and observe, any such restrictions. The information given or Information provided by SMS, report or in newsletter is as of the date of the issue date of report or the date on which SMS provided and there can be no assurance that future results or events will be consistent with this information. This information is subject to change without any prior notice. SIHL reserves the right to make modifications and alterations to this statement as may be required from time to time. However, SIHL is under no obligation to update or keep the information current.

Nevertheless, SIHL is committed to providing independent and transparent recommendation to its client and would be happy to provide any information in response to specific client queries. Neither SIHL nor any of its affiliates, group companies, directors, employees, agents or representatives shall be liable for any damages whether direct, indirect, special or consequential including lost revenue or lost profits that may arise from or in connection with the use of the information. Past performance is not necessarily a guide to future performance. The disclosures of interest statements incorporated in the Information provided by SMS, report or in newsletter are provided solely to enhance the transparency and should not be treated as endorsement of the views expressed in the report. The analyst for this report certifies that all of the views expressed in this report accurately reflect his or her personal views about the subject company or companies and its or their securities, and no part of his or her compensation was, is or will be, directly or indirectly related to specific recommendations or views expressed in this report.

#### About Us:

Shah Investor's Home Ltd (SIHL) is an ISO 9001:2008 Certified financial Services Company established in 1994 at Ahmadabad, Gujarat. Customer satisfaction is guaranteed through our diversified product portfolio, professional management and customer first attitude. SIHL was the first broking house in Gujarat with membership in National Securities Depository Ltd (NSDL) and was the first broking name providing services in NSE F&O in Ahmedabad. Today, SIHL ranks among the top most players in Gujarat in retail stock broking area with 45 branches, 350 franchisee across India and providing service to more than 1,25,000 clients.